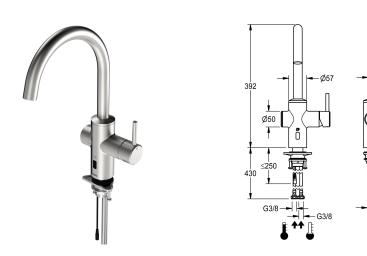


KWC F5LME Hybrid kitchen fitting

Modell-Linie: F5L | F5LME001 Taps | Manual taps



KWC-No.

2030061048

F5LME hybrid kitchen fitting DN 15 as pillar mixer with swivelling spout, can be locked in the centre position. Adjustable swivel ranges of 50°, 120° and 360°. For connection to hot water and cold water via hoses with strainers. Single lever mixer with mixer cartridge with ceramic disc technology and adjustable, tum-proof temperature stop. Alternative activation using hand reflection via an opto-electronic sensor for time-controlled water release with preset mixing water temperature. Mixer cartridge, solenoid valve and sensor with control electronics in all-metal housing, brushed stainless steel. Laminar jet controller with integrated flow rate controller (8.0 l/min). Projection 220 mm. Activated water hygiene flushing 24 hours after last activation, safety switch-off for continuous reflection and saving of statistical data. With option for parametrisation and communication via optional, bidirectional remote control. Optionally for battery operation with battery compartment including 6 V lithium battery (CR-P2) per fitting for installation under the kitchen sink or for separate power supply via 6.75 V/12 V DC power supply unit or AQUA 3000 open system accessories.

Ø28

220

Ø33

T _____ ____

15°

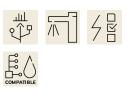
270

Battery compartment including battery or power supply unit with extension cable must be ordered separately.

Technical Data

depressurised	
with filter	
functional principle	
hygiene flushing	
diameter nominal	
Locking mechanism	
material fitting	
minimum flow pressure	
type of mixing	
Pop-up waste set	
with rosettes/cover plate	
Spout	
spout projection	
surface finish fitting	
temperature limit	
thermal disinfection	
type of mounting	
type of operation	
type of tap	
volume flow rate at 3 bar	
water connection	
Accent colour	

no	
yes	
manual	
prepared	
DN 15	
Top section, non-ceramic	
stainless steel	
1 bar	
yes	
no	
no	
rotating, top	
220 mm	
brushed	
yes	
yes	
tap hole	
manual operation	
pillartap	
0.13 l/s	
hose (gland nut)	
none	



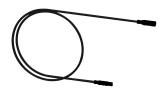


KWC F5LME Hybrid kitchen fitting

Modell-Linie: F5L | F5LME001 Taps | Manual taps

Mandatory Accessories





Power supply unit

2030039477 ACEX9001 Extension cable 5 m 2030043814 ACEX9010



In-wall power supply

2030039825 ACEX9003

Optional Accessories



Bidirectional remote control for electronical fittings F3 and F5

2030036654 ACEX9005



2-button remote control for fittings F3 and F5

2030036849 ACEX9004



PURETHERM under-table thermostat

2030012758	
PURE0031	

Spare Parts



Solenoid valve cartridge

2030045522



Backflow preventer DN 6

2030045816



KWC F5LME Hybrid kitchen fitting

Modell-Linie: F5L | F5LME001 Taps | Manual taps

ACXX9002

ASXX9002