

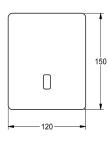
KWC F5E

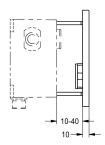
Electronic urinal flush valve for in-wall installation

Modell-Linie: F5E | F5EF3010

Flushing systems | Electronic urinal flushing systems







KWC-No.

2030067743

F5E electronic urinal flush valve for in-wall installation

F5E urinal flush valve DN 15 and installation kit for in-wall installation with basic installation kit, opto-electronically controlled. With self-closing solenoid valve cartridge, holding frame, stainless steel cover plate 120×150 mm with covered screw fixing including sensor with control electronics and strainer. Activated water hygiene flushing 24 hours after last activation and saving of statistical data. With option for parametrisation and communication

via optional, bidirectional remote control. Option for battery operation with 6 V lithium battery (CR-P2) per fitting or separate power supply via power supply unit 6.75 V/12 V DC or AQUA 3000 open system accessories.

Battery compartment including battery or power supply unit with extension cable must be ordered separately.

Technical Data

Built-in fitting model Cover plate height Cover plate width default automatic hygiene flus functional principle hygiene flushing diameter nominal material casing material fitting
Cover plate width default automatic hygiene flus functional principle hygiene flushing diameter nominal material casing
default automatic hygiene flus functional principle hygiene flushing diameter nominal material casing
functional principle hygiene flushing diameter nominal material casing
hygiene flushing diameter nominal material casing
diameter nominal material casing
material casing
material fitting
materiaritang
minimum flow pressure
Parameterization
power supply connection
Type of power supply
surface finish casing
with transformer/power supply
type of flushing fitting
type of mounting
type of operation
type of sensor

Finishing section
150 mm
120 mm
24h after the last activity
electronic self-closing
yes
DN 15
stainless steel
brass-look
1 bar
remote control
6,75 / 12 V DC / A3000 open
Other
satin finished
no
urinal flush valve
in-wall installation with box
sensor operation
opto-electronic sensor
· · · · · · · · · · · · · · · · · · ·











KWC F5E

Electronic urinal flush valve for in-wall installation

Modell-Linie: F5E | F5EF3010

Flushing systems | Electronic urinal flushing systems









Basic installation kit for in-wall urinal flush valves

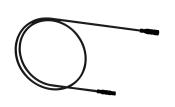
2000107414 AQLN0006 AQUAFIX installation frame with flush valve for in-wall installation for stainless steel urinals

2000110549 AQFX0002 AQUAFIX installation frame with flush valve for in-wall installation for ceramic urinals

2030020123 AQFX0001 Battery compartment

3600002063 ACEX9023







In-wall power supply

2030039825 ACEX9003

Power supply unit

2030039477 ACEX9001 2020042044

Extension cable 5 m

2030043814 ACEX9010

Optional Accessories







Bidirectional remote control for electronical fittings F3 and F5 and F5 and F5

2030036

2030036849 ACEX9004 Electronic module for F5 urinal flush valve

2030056786 ACEF3001

Spare Parts

2030036654 ACEX9005



KWC F5E

Electronic urinal flush valve for in-wall installation

Modell-Linie: F5E | F5EF3010 Flushing systems | Electronic urinal flushing systems







Cleaning product CHROMOL

Strainer

2030021801 EPRTR0022

Stainless steel care set **2000109019** ZWSPL0024

2000105091 ZWSPL0023